

VOTER TURNOUT SUMMARY REPORT 2015 PRIMARY ELECTION

Monroe County Board of Elections 39 West Main Street, Rochester, New York 14614

September 23, 2015

Thomas F. Ferrarese Commissioner of Elections David Van Varick Commissioner of Elections

CONTENTS DESCRIPTION

General Summary	Page 1
Democratic Summary	Page 10
Republican Summary	Page 17
Working Families Summary	Page 23
Independence Summary.	Page 29

LEGISLATIVE DISTRICT		TOTAL VOTER	as		MALES			FEMALES			
OR TOWN	VOTED	REGISTERED	TURNOUT	VOTED	REGISTERED	TURNOUT	VOTED	REGISTERED	TURNOUT		
CITY											
Leg. Dist. 07	93	478	19.5%	39	179	21.8%	54	299	18.1%		
Leg. Dist. 16	0	5	0.0%	0	1	0.0%	0	4	0.0%		
Leg. Dist. 21	1,028	7,365	14.0%	397	2,904	13.7%	631	4,461	14.1%		
Leg. Dist. 22	540	7,706	7.0%	221	3,085	7.2%	319	4,621	6.9%		
Leg. Dist. 23	1,423	5,632	25.3%	677	2,496	27.1%	746	3,136	23.8%		
Leg. Dist. 24	735	3,960	18.6%	303	1,669	18.2%	432	2,291	18.9%		
Leg. Dist. 25	953	8,328	11.4%	386	3,426	11.3%	567	4,902	11.6%		
Leg. Dist. 26	503	3,800	13.2%	199	1,391	14.3%	304	2,409	12.6%		
Leg. Dist. 27	916	9,207	9.9%	333	3,571	9.3%	583	5,636	10.3%		
Leg. Dist. 28	700	6,138	11.4%	279	2,366	11.8%	421	3,772	11.2%		
Leg. Dist. 29	668	7,672	8.7%	237	2,962	8.0%	431	4,710	9.2%		
CITY TOTAL:	7,559	60,291	12.5%	3,071	24,050	12.8%	4,488	36,241	12.4%		
TOWNS											
Brighton	188	997	18.9%	62	359	17.3%	126	638	19.7%		
East Rochester	202	1,461	13.8%	74	616	12.0%	128	845	15.1%		
Greece	460	4,857	9.5%	244	2,346	10.4%	216	2,511	8.6%		
Henrietta	1,142	6,878	16.6%	597	3,535	16.9%	545	3,343	16.3%		
TOWNS TOTAL:	1,992	14,193	14.0%	977	6,856	14.3%	1,015	7,337	13.8%		
Grand Total:	9,551	74,484	12.8%	4,048	30,906	13.1%	5,503	43,578	12.6%		

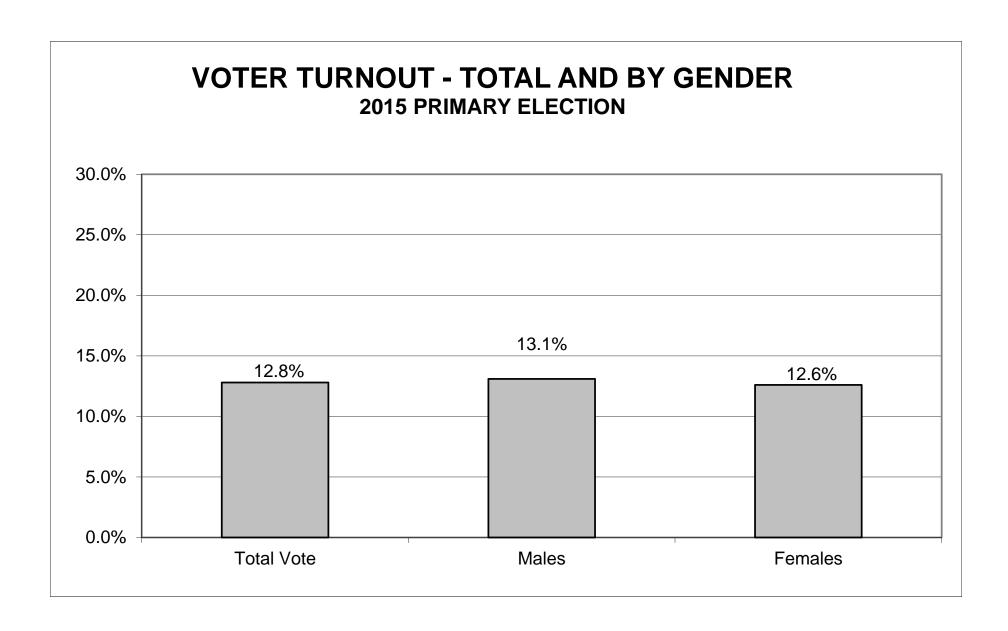
LEGISLATIVE DISTRICT		DEMOCRA?	Γ	REPUBLICAN			WORK	ING FAMILI	ES	INDEPENDENCE			
OR TOWN	VOTED RI	EGISTERED		VOTED REGISTERED TURNOUT		VOTED REG	ISTERED T	URNOUT	VOTED RE	EGISTERED	TURNOUT		
CITY	, 0122 It	SOID TEITED	101111001	<u> </u>		0141001	<u> </u>	1012122	0101001	voies in	COLOTERED	10101001	
Leg. Dist. 07	93	478	19.5%	0	0	0.0%	0	0	0.0%	0	0	0.0%	
Leg. Dist. 16	0	5	0.0%	0	0	0.0%	0	0	0.0%	0	0	0.0%	
Leg. Dist. 21	1,028	7,365	14.0%	0	0	0.0%	0	0	0.0%	0	0	0.0%	
Leg. Dist. 22	540	7,706	7.0%	0	0	0.0%	0	0	0.0%	0	0	0.0%	
Leg. Dist. 23	1,423	5,632	25.3%	0	0	0.0%	0	0	0.0%	0	0	0.0%	
Leg. Dist. 24	735	3,960	18.6%	0	0	0.0%	0	0	0.0%	0	0	0.0%	
Leg. Dist. 25	953	8,328	11.4%	0	0	0.0%	0	0	0.0%	0	0	0.0%	
Leg. Dist. 26	503	3,800	13.2%	0	0	0.0%	0	0	0.0%	0	0	0.0%	
Leg. Dist. 27	916	9,207	9.9%	0	0	0.0%	0	0	0.0%	0	0	0.0%	
Leg. Dist. 28	700	6,138	11.4%	0	0	0.0%	0	0	0.0%	0	0	0.0%	
Leg. Dist. 29	668	7,672	8.7%	0	0	0.0%	0	0	0.0%	0	0	0.0%	
TOTAL:	7,559	60,291	12.5%	0	0	0.0%	0	0	0.0%	0	0	0.0%	
TOWNS													
Brighton	188	997	18.9%	0	0	0.0%	0	0	0.0%	0	0	0.0%	
East Rochester	164	1,204	13.6%	0	0	0.0%	3	16	18.8%	35	241	14.5%	
Greece	0	0	0.0%	460	4,857	9.5%	0	0	0.0%	0	0	0.0%	
Henrietta	0	0	0.0%	1,142	6,878	16.6%	0	0	0.0%	0	0	0.0%	
TOTAL:	352	2,201	16.0%	1,602	11,735	13.7%	3	16	18.8%	35	241	14.5%	
GRAND TOTAL:	7,911	62,492	12.7%	1,602	11,735	13.7%	3	16	18.8%	35	241	14.5%	

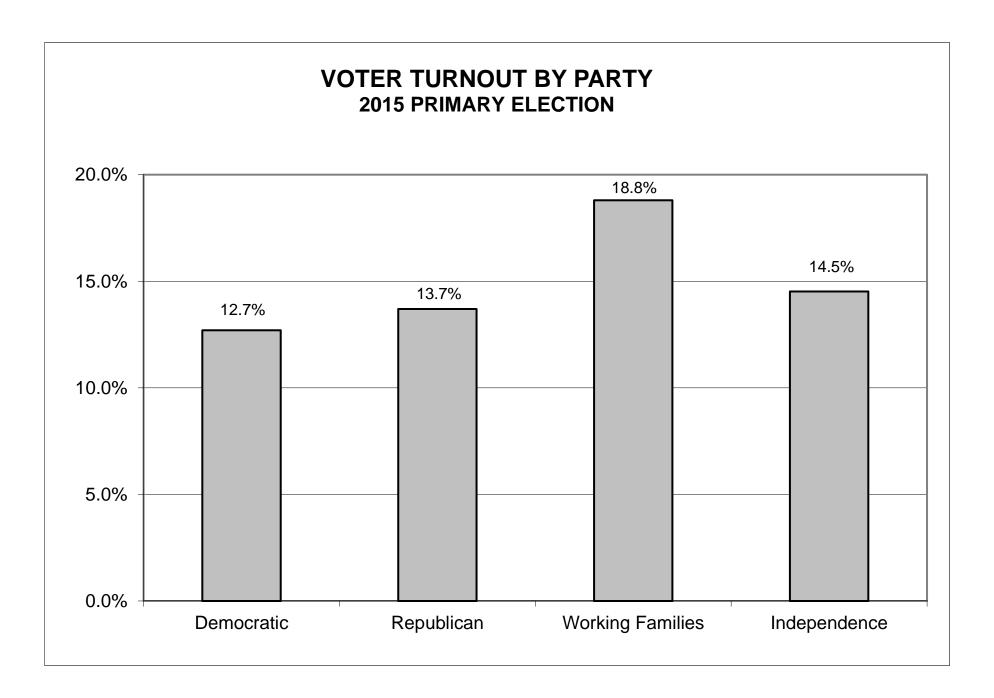
LT/LD SUMMARY Part 1 of 2

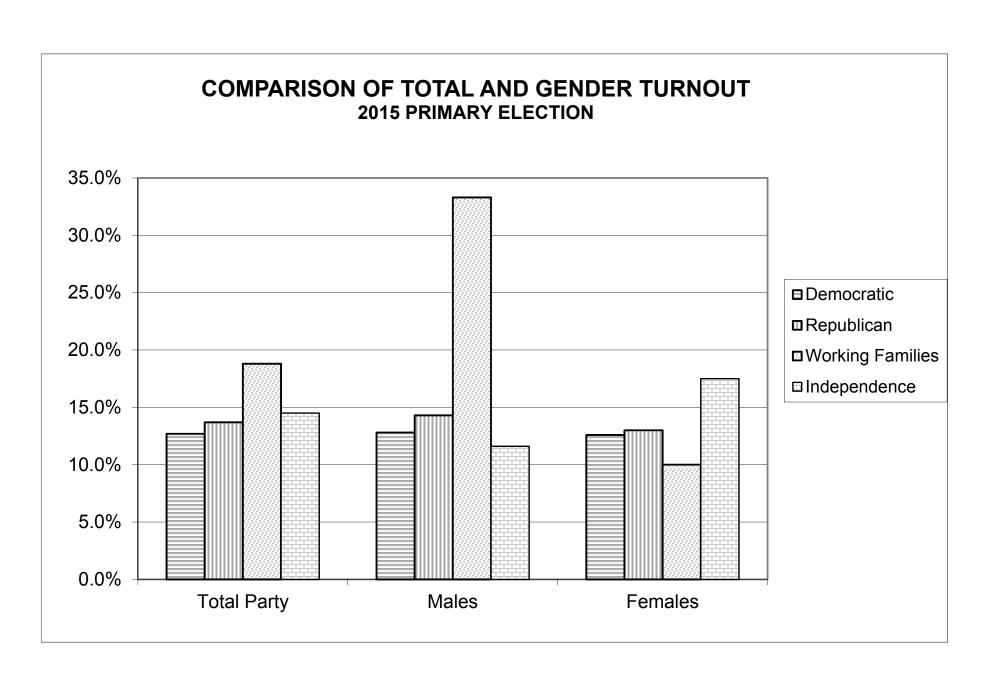
LEGISLATIVE		NDOB	В		18-24			25-34			35-44		
DISTRICT	VOTED	DECIGEEDED	TUDNOLIT	WOTED	DECIGEEDED	TUDNOUT	WOTED	DECIGEREDED	TUDNOUT	WOTED	DECIGEEDED	TUDNOUT	
OR TOWN	VOTED	REGISTERED	TURNOUT	VOTED	REGISTERED	TURNOUT	VOTED	REGISTERED	TURNOUT	VOTED	REGISTERED	TURNOUT	
CITY													
Leg. Dist. 07	0	4	0.0%	0	20	0.0%	1	68	1.5%	5	59	8.5%	
Leg. Dist. 16	0	1	0.0%	0	0	0.0%	0	0	0.0%	0	0	0.0%	
Leg. Dist. 21	7	33	21.2%	19	513	3.7%	67	1,504	4.5%	123	1,324	9.3%	
Leg. Dist. 22	8	23	34.8%	14	608	2.3%	34		2.2%	46	1,272	3.6%	
Leg. Dist. 23	8	25	32.0%	19	267	7.1%	90	1,252	7.2%	120	817	14.7%	
Leg. Dist. 24	3	17	17.6%	12	274	4.4%	63	935	6.7%	72	613	11.7%	
Leg. Dist. 25	10	39	25.6%	20	551	3.6%	64	1,681	3.8%	72	1,247	5.8%	
Leg. Dist. 26	1	9	11.1%	5	244	2.0%	49	753	6.5%	52	660	7.9%	
Leg. Dist. 27	10	32	31.3%	17	704	2.4%	59	1,803	3.3%	103	1,446	7.1%	
Leg. Dist. 28	0	11	0.0%	12	544	2.2%	43	1,294	3.3%	83	1,156	7.2%	
Leg. Dist. 29	4	26	15.4%	10	615	1.6%	37	1,400	2.6%	57	1,228	4.6%	
CITY TOTAL:	51	220	23.2%	128	4,340	2.9%	507	12,240	4.1%	733	9,822	7.5%	
TOWNS													
Brighton	3	9	33.3%	1	43	2.3%	7	141	5.0%	6	145	4.1%	
East Rochester	3	19	15.8%	6	94	6.4%	20	274	7.3%	31	248	12.5%	
Greece	7	98	7.1%	3	155	1.9%	5	478	1.0%	19	533	3.6%	
Henrietta	7	30	23.3%	15	268	5.6%	33	742	4.4%	57	795	7.2%	
TOWNS TOTAL:	20	156	12.8%	25	560	4.5%	65	1,635	4.0%	113	1,721	6.6%	
Grand Total:	71	376	18.9%	153	4,900	3.1%	572	13,875	4.1%	846	11,543	7.3%	

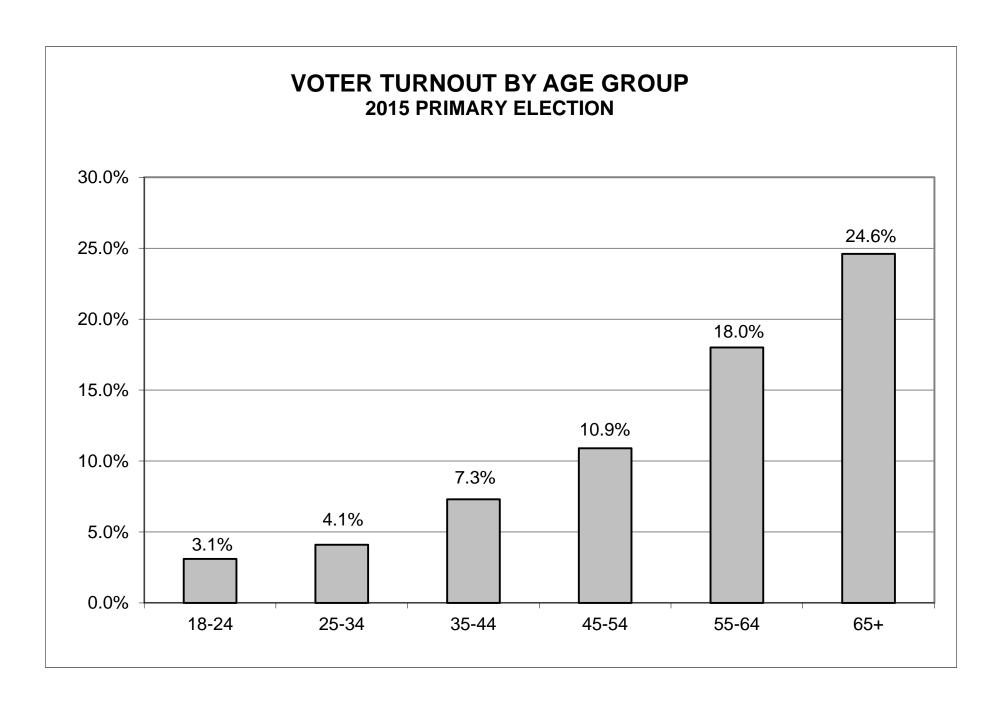
LT/LD SUMMARY Part 2 of 2

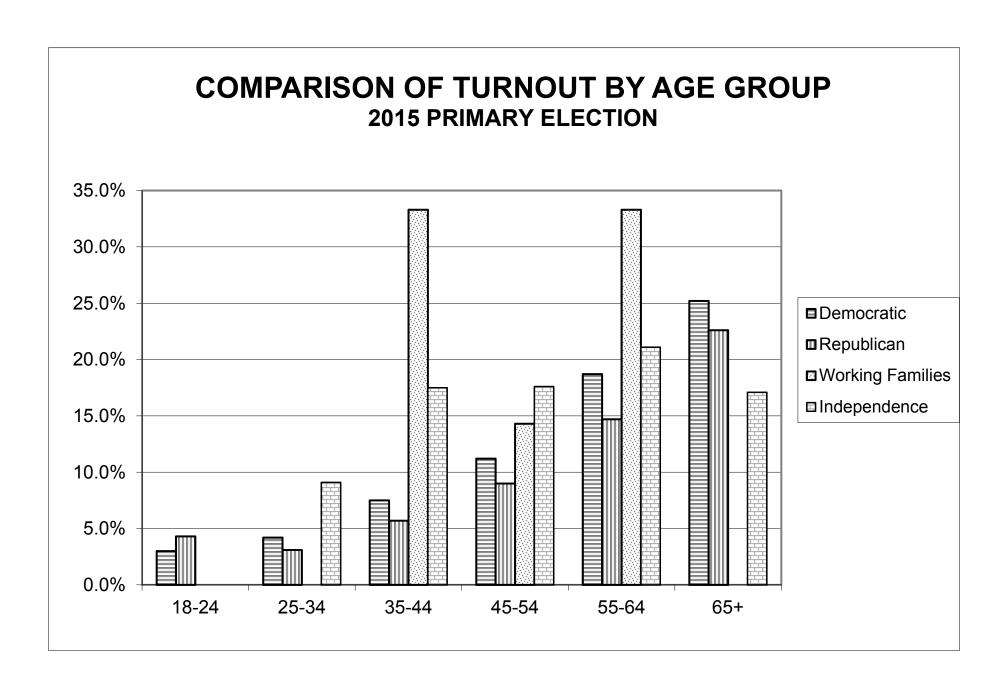
LEGISLATIVE		45-54			55-64			65+	
DISTRICT							-		
OR TOWN	VOTED	REGISTERED	TURNOUT	VOTED	REGISTERED	TURNOUT	VOTED	REGISTERED	TURNOUT
CITY							<u> </u>		
Leg. Dist. 07	13	65	20.0%	30	118	25.4%	44	144	30.6%
Leg. Dist. 16	0	0	0.0%	0	0	0.0%	0	4	0.0%
Leg. Dist. 21	184	1,410	13.0%	280	1,318	21.2%	348	1,263	27.6%
Leg. Dist. 22	98	1,484	6.6%	153	1,389	11.0%	187	1,380	13.6%
Leg. Dist. 23	205	910	22.5%	356	1,061	33.6%	625	1,300	48.1%
Leg. Dist. 24	149	647	23.0%	217	790	27.5%	219	684	32.0%
Leg. Dist. 25	153	1,585	9.7%	240	1,500	16.0%	394	1,725	22.8%
Leg. Dist. 26	87	736	11.8%	140	747	18.7%	169	651	26.0%
Leg. Dist. 27	150	1,887	7.9%	241	1,639	14.7%	336	1,696	19.8%
Leg. Dist. 28	138	1,218	11.3%	224	1,125	19.9%	200	790	25.3%
Leg. Dist. 29	107	1,474	7.3%	192	1,438	13.4%	261	1,491	17.5%
CITY TOTAL:	1,284	11,416	11.2%	2,073	11,125	18.6%	2,783	11,128	25.0%
TOWNS									
Brighton	12	147	8.2%	40	196	20.4%	119	316	37.7%
East Rochester	31	252	12.3%	52	276	18.8%	59	298	19.8%
Greece	55	837	6.6%	95	973	9.8%	276	1,783	15.5%
Henrietta	144	1,380	10.4%	270	1,506	17.9%	616	2,157	28.6%
TOWNS TOTAL:	242	2,616	9.3%	457	2,951	15.5%	1,070	4,554	23.5%
Grand Total:	1,526	14,032	10.9%	2,530	14,076	18.0%	3,853	15,682	24.6%

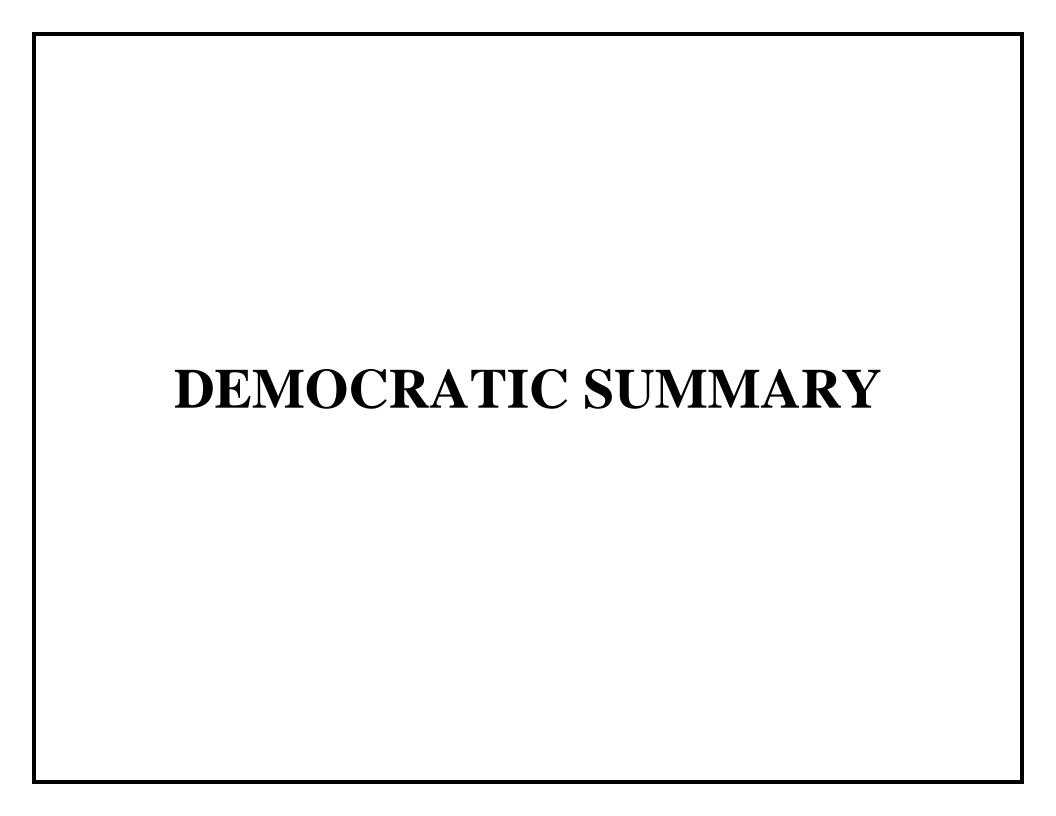












2015 PRIMARY ELECTION DEMOCRATIC TURNOUT BY GENDER

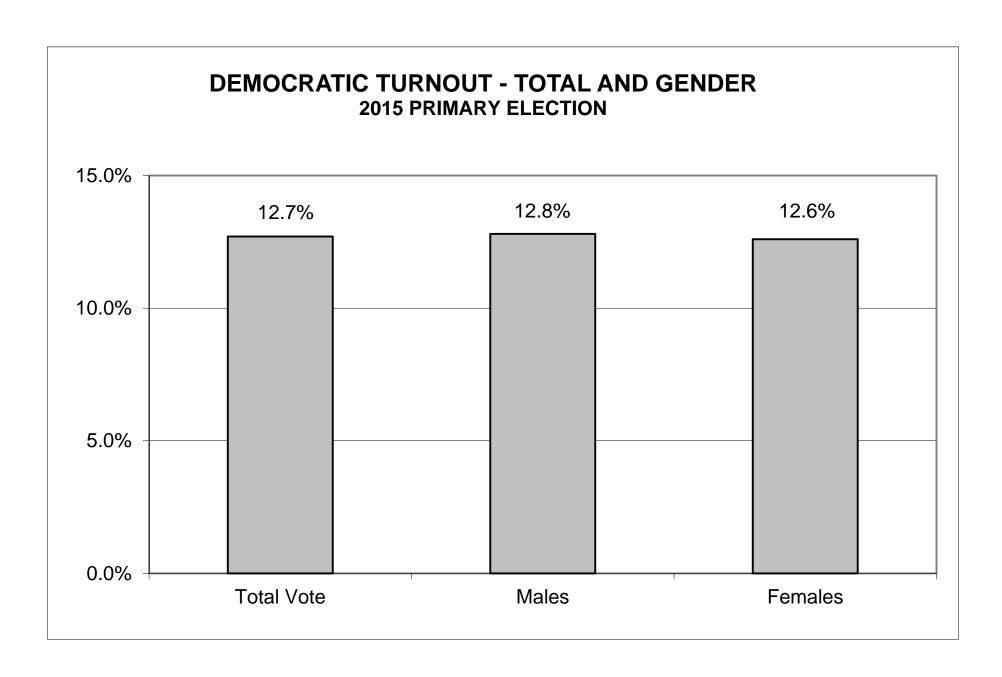
LEGISLATIVE DISTRICT	TOTAL VOTERS				MALES		FEMALES			
OR TOWN	VOTED	REGISTERED	TURNOUT	VOTED	REGISTERED	TURNOUT	VOTED	REGISTERED	TURNOUT	
CITY										
Leg. Dist. 07	93	478	19.5%	39	179	21.8%	54	299	18.1%	
Leg. Dist. 16	0	5	0.0%	0	1	0.0%	0	4	0.0%	
Leg. Dist. 21	1,028	7,365	14.0%	397	2,904	13.7%	631	4,461	14.1%	
Leg. Dist. 22	540	7,706	7.0%	221	3,085	7.2%	319	4,621	6.9%	
Leg. Dist. 23	1,423	5,632	25.3%	677	2,496	27.1%	746	3,136	23.8%	
Leg. Dist. 24	735	3,960	18.6%	303	1,669	18.2%	432	2,291	18.9%	
Leg. Dist. 25	953	8,328	11.4%	386	3,426	11.3%	567	4,902	11.6%	
Leg. Dist. 26	503	3,800	13.2%	199	1,391	14.3%	304	2,409	12.6%	
Leg. Dist. 27	916	9,207	9.9%	333	3,571	9.3%	583	5,636	10.3%	
Leg. Dist. 28	700	6,138	11.4%	279	2,366	11.8%	421	3,772	11.2%	
Leg. Dist. 29	668	7,672	8.7%	237	2,962	8.0%	431	4,710	9.2%	
CITY TOTAL:	7,559	60,291	12.5%	3,071	24,050	12.8%	4,488	36,241	12.4%	
TOWNS										
Brighton	188	997	18.9%	62	359	17.3%	126	638	19.7%	
East Rochester	164	1,204	13.6%	58	489	11.9%	106	715	14.8%	
Greece	0	0	0.0%	0	0	0.0%	0	0	0.0%	
Henrietta	0	0	0.0%	0	0	0.0%	0	0	0.0%	
TOWNS TOTAL:	352	2,201	16.0%	120	848	14.2%	232	1,353	17.1%	
Grand Total:	7,911	62,492	12.7%	3,191	24,898	12.8%	4,720	37,594	12.6%	

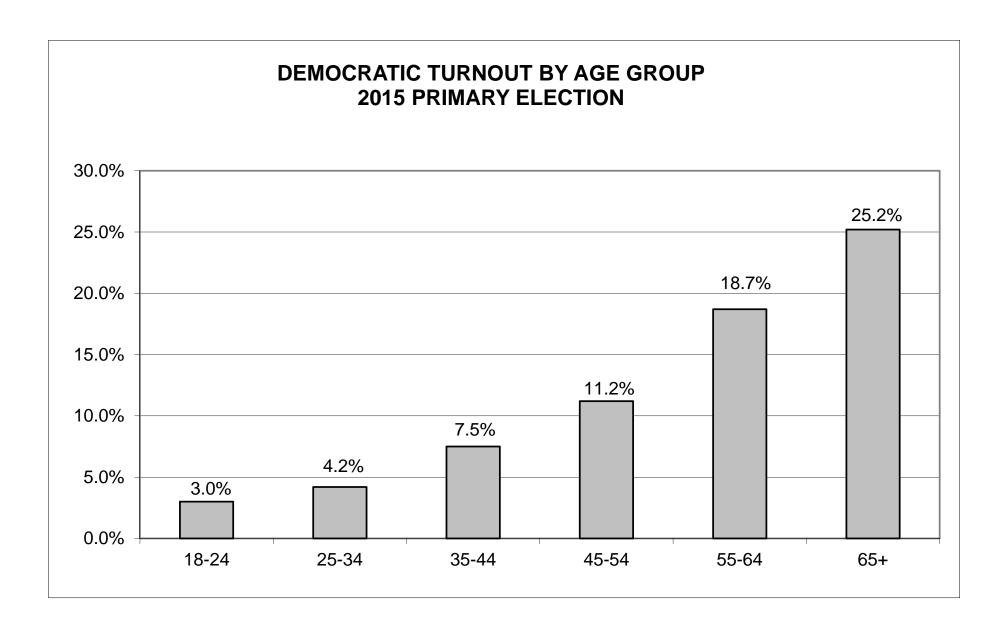
DEMOCRATIC LT/LD SUMMARY Part 1 of 2

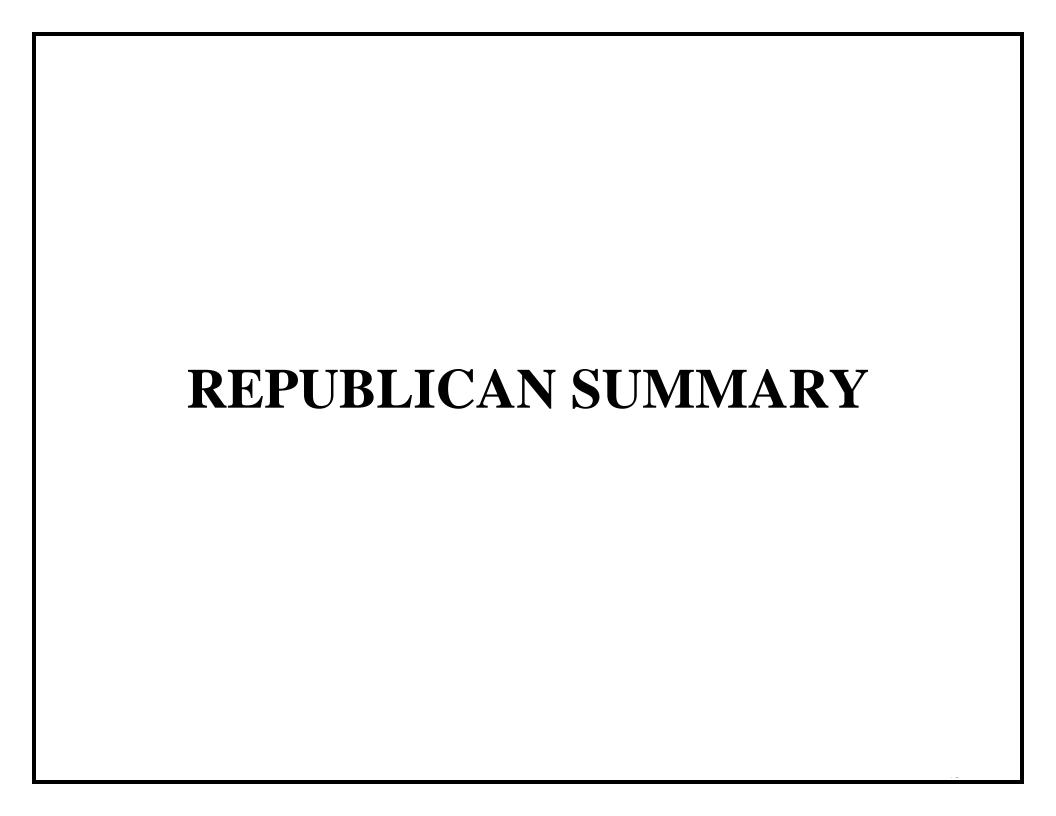
LEGISLATIVE DISTRICT	NDOB				18-24			25-34		35-44			
OR TOWN	VOTED	REGISTERED	TURNOUT										
CITY													
Leg. Dist. 07	0	Δ	0.0%	0	20	0.0%	1	68	1.5%	5	59	8.5%	
Leg. Dist. 16	0	1	0.0%	0	0	0.0%	0	0	0.0%	0	0	0.0%	
Leg. Dist. 21	7	33		19	•	3.7%	67	1,504		123	1,324		
Leg. Dist. 22	8	23		14		2.3%	34			46			
Leg. Dist. 23	8	25		19		7.1%	90			120	817	14.7%	
Leg. Dist. 24	3	17		12	274	4.4%	63		6.7%	72	613	11.7%	
Leg. Dist. 25	10	39	25.6%	20	551	3.6%	64		3.8%	72	1,247	5.8%	
Leg. Dist. 26	1	9		5	244	2.0%	49		6.5%	52	660	7.9%	
Leg. Dist. 27	10	32	31.3%	17	704	2.4%	59	1,803	3.3%	103	1,446	7.1%	
Leg. Dist. 28	0	11	0.0%	12	544	2.2%	43	1,294	3.3%	83	1,156	7.2%	
Leg. Dist. 29	4	26	15.4%	10	615	1.6%	37	1,400	2.6%	57	1,228	4.6%	
CITY TOTAL:	51	220	23.2%	128	4,340	2.9%	507	12,240	4.1%	733	9,822	7.5%	
TOWNS													
Brighton	3	9	33.3%	1	43	2.3%	7	141	5.0%	6	145	4.1%	
East Rochester	3	19	15.8%	6	72	8.3%	15	216	6.9%	23	205	11.2%	
Greece	0	0	0.0%	0	0	0.0%	0	0	0.0%	0	0	0.0%	
Henrietta	0	0	0.0%	0	0	0.0%	0	0	0.0%	0	0	0.0%	
TOWNS TOTAL:	6	28	21.4%	7	115	6.1%	22	357	6.2%	29	350	8.3%	
Grand Total:	57	248	23.0%	135	4.455	3.0%	529	12.597	4.2%	762	10.172	7.5%	

DEMOCRATIC LT/LD SUMMARY Part 2 of 2

LEGISLATIVE DISTRICT	45-54				55-64			65+			
OR TOWN	VOTED	REGISTERED	TURNOUT	VOTED	REGISTERED	TURNOUT	VOTED	REGISTERED	TURNOUT		
CITY											
Leg. Dist. 07	13	65	20.0%	30	118	25.4%	44	144	30.6%		
Leg. Dist. 16	0	0	0.0%	0	0	0.0%	0	4	0.0%		
Leg. Dist. 21	184	1,410	13.0%	280	1,318	21.2%	348	1,263	27.6%		
Leg. Dist. 22	98	1,484	6.6%	153	1,389	11.0%	187	1,380	13.6%		
Leg. Dist. 23	205	910	22.5%	356	1,061	33.6%	625	1,300	48.1%		
Leg. Dist. 24	149	647	23.0%	217	790	27.5%	219	684	32.0%		
Leg. Dist. 25	153	1,585	9.7%	240	1,500	16.0%	394	1,725	22.8%		
Leg. Dist. 26	87	736	11.8%	140	747	18.7%	169	651	26.0%		
Leg. Dist. 27	150	1,887	7.9%	241	1,639	14.7%	336	1,696	19.8%		
Leg. Dist. 28	138	1,218	11.3%	224	1,125	19.9%	200	790	25.3%		
Leg. Dist. 29	107	1,474	7.3%	192	1,438	13.4%	261	1,491	17.5%		
CITY TOTAL:	1,284	11,416	11.2%	2,073	11,125	18.6%	2,783	11,128	25.0%		
TOWNS											
Brighton	12	147	8.2%	40	196	20.4%	119	316	37.7%		
East Rochester	21	194	10.8%	43	235	18.3%	53	263	20.2%		
Greece	0	0	0.0%	0	0	0.0%	0	0	0.0%		
Henrietta	0	0	0.0%	0	0	0.0%	0	0	0.0%		
TOWNS TOTAL:	33	341	9.7%	83	431	19.3%	172	579	29.7%		
Grand Total:	1,317	11,757	11.2%	2,156	11,556	18.7%	2,955	11,707	25.2%		







2015 PRIMARY ELECTION REPUBLICAN TURNOUT BY GENDER

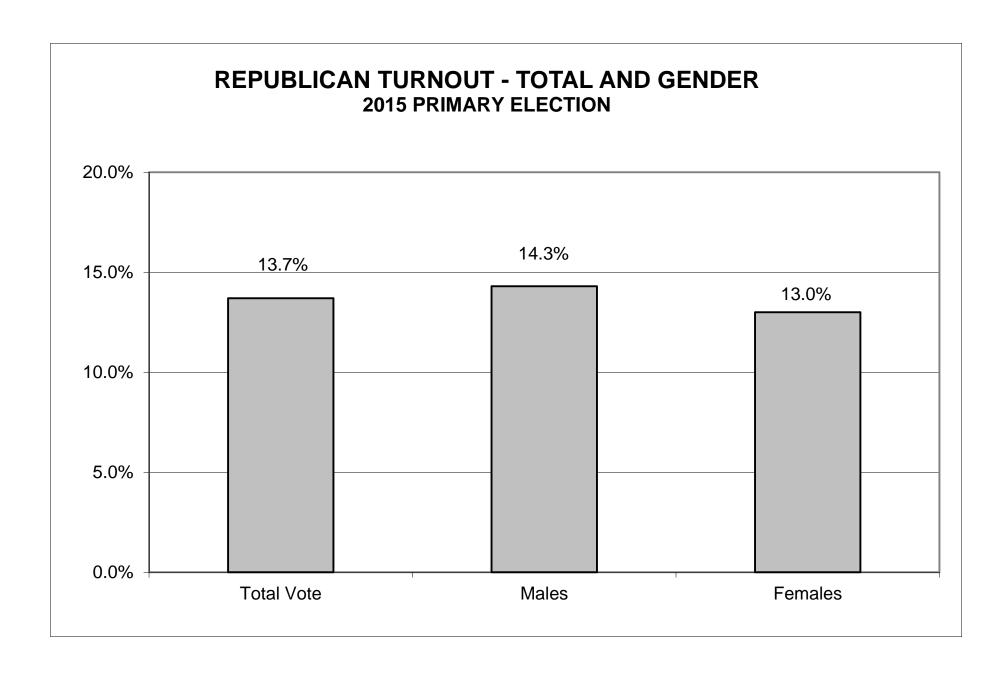
LEGISLATIVE DISTRICT		TOTAL VOTERS	S		MALES		FEMALES			
OR TOWN	VOTED	REGISTERED	TURNOUT	VOTED	REGISTERED	TURNOUT	VOTED	REGISTERED	TURNOUT	
CITY										
Leg. Dist. 07	0	0	0.0%	0	0	0.0%	0	0	0.0%	
Leg. Dist. 16	0	0	0.0%	0	0	0.0%	0	0	0.0%	
Leg. Dist. 21	0	0	0.0%	0	0	0.0%	0	0	0.0%	
Leg. Dist. 22	0	0	0.0%	0	0	0.0%	0	0	0.0%	
Leg. Dist. 23	0	0	0.0%	0	0	0.0%	0	0	0.0%	
Leg. Dist. 24	0	0	0.0%	0	0	0.0%	0	0	0.0%	
Leg. Dist. 25	0	0	0.0%	0	0	0.0%	0	0	0.0%	
Leg. Dist. 26	0	0	0.0%	0	0	0.0%	0	0	0.0%	
Leg. Dist. 27	0	0	0.0%	0	0	0.0%	0	0	0.0%	
Leg. Dist. 28	0	0	0.0%	0	0	0.0%	0	0	0.0%	
Leg. Dist. 29	0	0	0.0%	0	0	0.0%	0	0	0.0%	
CITY TOTAL:	0	0	0.0%	0	0	0.0%	0	0	0.0%	
TOWNS										
Brighton	0	0	0.0%	0	0	0.0%	0	0	0.0%	
East Rochester	0	0	0.0%	0	0	0.0%	0	0	0.0%	
Greece	460	4,857	9.5%	244	2,346	10.4%	216	2,511	8.6%	
Henrietta	1,142	6,878	16.6%	597	3,535	16.9%	545	3,343	16.3%	
TOWNS TOTAL:	1,602	11,735	13.7%	841	5,881	14.3%	761	5,854	13.0%	
GRAND TOTAL:	1,602	11,735	13.7%	841	5,881	14.3%	761	5,854	13.0%	

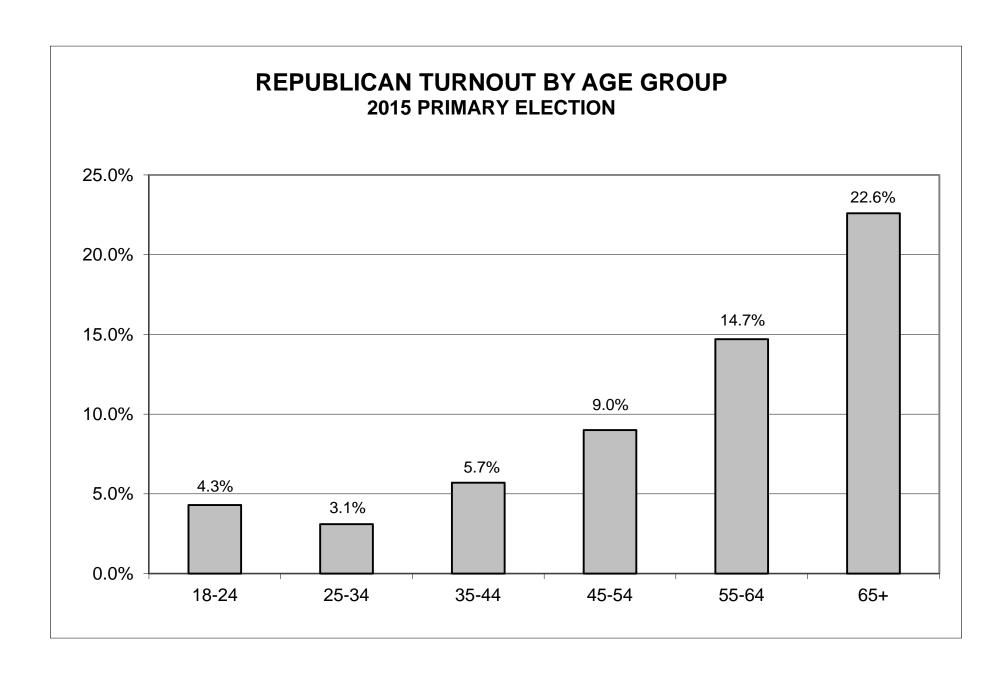
REPUBLICAN LT/LD SUMMARY Part 1 of 2

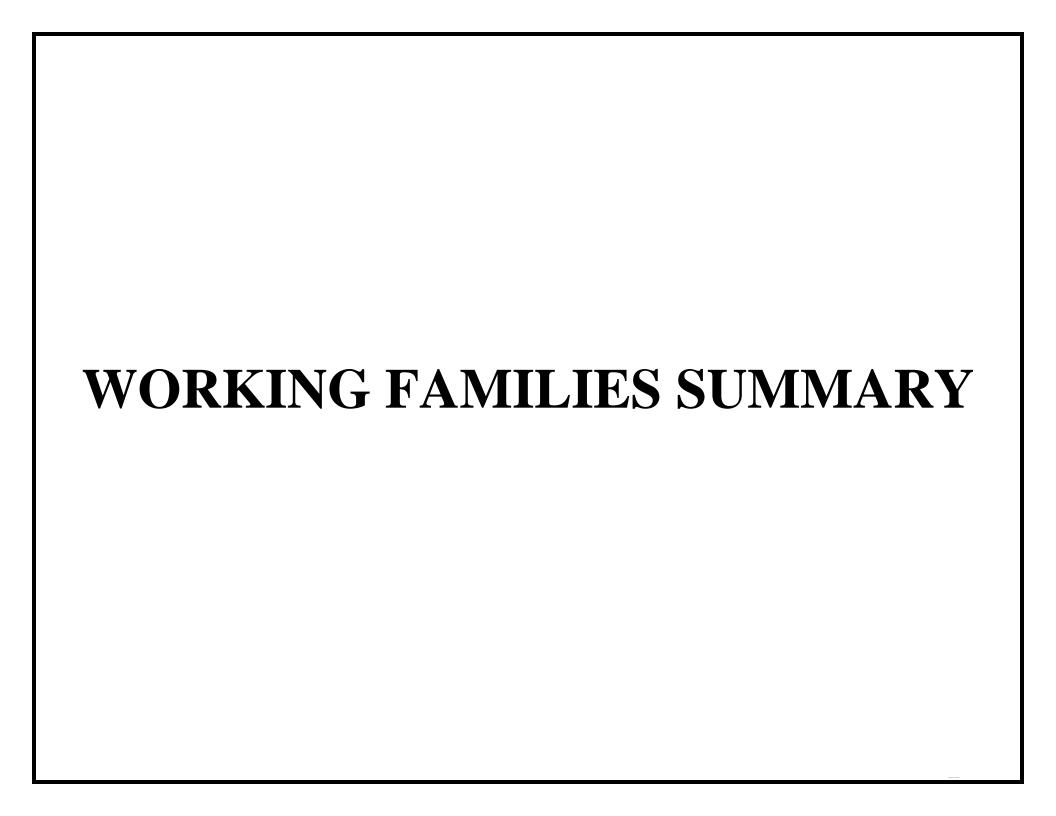
LEGISLATIVE DISTRICT	NDOB			18-24				25-34		35-44		
OR TOWN	VOTED	REGISTERED	TURNOUT	VOTED R	REGISTERED '	TURNOUT	VOTED 1	REGISTERED	TURNOUT	VOTED	REGISTERED	TURNOUT
CITY						_						
Leg. Dist. 07	0	0	0.0%	0	0	0.0%	0	0	0.0%	0	0	0.0%
Leg. Dist. 16	0	0	0.0%	0	0	0.0%	0	0	0.0%	0	0	0.0%
Leg. Dist. 21	0	0	0.0%	0	0	0.0%	0	0	0.0%	0	0	0.0%
Leg. Dist. 22	0	0	0.0%	0	0	0.0%	0	0	0.0%	0	0	0.0%
Leg. Dist. 23	0	0	0.0%	0	0	0.0%	0	0	0.0%	0	0	0.0%
Leg. Dist. 24	0	0	0.0%	0	0	0.0%	0	0	0.0%	0	0	0.0%
Leg. Dist. 25	0	0	0.0%	0	0	0.0%	0	0	0.0%	0	0	0.0%
Leg. Dist. 26	0	0	0.0%	0	0	0.0%	0	0	0.0%	0	0	0.0%
Leg. Dist. 27	0	0	0.0%	0	0	0.0%	0	0	0.0%	0	0	0.0%
Leg. Dist. 28	0	0	0.0%	0	0	0.0%	0	0	0.0%	0	0	0.0%
Leg. Dist. 29	0	0	0.0%	0	0	0.0%	0	0	0.0%	0	0	0.0%
CITY TOTAL:	0	0	0.0%	0	0	0.0%	0	0	0.0%	0	0	0.0%
TOWNS												
Brighton	0	0	0.0%	0	0	0.0%	0	0	0.0%	0	0	0.0%
East Rochester	0	0	0.0%	0	0	0.0%	0	0	0.0%	0	0	0.0%
Greece	7	98	7.1%	3	155	1.9%	5	478	1.0%	19	533	3.6%
Henrietta	7	30	23.3%	15	268	5.6%	33	742	4.4%	57	795	7.2%
TOWNS TOTAL:	14	128	10.9%	18	423	4.3%	38	1,220	3.1%	76	1,328	5.7%
GRAND TOTAL:	14	128	10.9%	18	423	4.3%	38	1,220	3.1%	76	1,328	5.7%

REPUBLICAN LT/LD SUMMARY Part 2 of 2

LEGISLATIVE DISTRICT		45-54			55-64			65+	
OR TOWN	VOTED	REGISTERED	TURNOUT	VOTED	REGISTERED	TURNOUT	VOTED	REGISTERED	TURNOUT
CITY									
Leg. Dist. 07	0	0	0.0%	0	0	0.0%	0	0	0.0%
Leg. Dist. 16	0	0	0.0%	0	0	0.0%	0	0	0.0%
Leg. Dist. 21	0	0	0.0%	0	0	0.0%	0	0	0.0%
Leg. Dist. 22	0	0	0.0%	0	0	0.0%	0	0	0.0%
Leg. Dist. 23	0	0	0.0%	0	0	0.0%	0	0	0.0%
Leg. Dist. 24	0	0	0.0%	0	0	0.0%	0	0	0.0%
Leg. Dist. 25	0	0	0.0%	0	0	0.0%	0	0	0.0%
Leg. Dist. 26	0	0	0.0%	0	0	0.0%	0	0	0.0%
Leg. Dist. 27	0	0	0.0%	0	0	0.0%	0	0	0.0%
Leg. Dist. 28	0	0	0.0%	0	0	0.0%	0	0	0.0%
Leg. Dist. 29	0	0	0.0%	0	0	0.0%	0	0	0.0%
CITY TOTAL:	0	0	0.0%	0	0	0.0%	0	0	0.0%
TOWNS									
Brighton	0	0	0.0%	0	0	0.0%	0	0	0.0%
East Rochester	0	0	0.0%	0	0	0.0%	0	0	0.0%
Greece	55	837	6.6%	95	973	9.8%	276	1,783	15.5%
Henrietta	144	1,380	10.4%	270	1,506	17.9%	616	2,157	28.6%
TOWNS TOTAL:	199	2,217	9.0%	365	2,479	14.7%	892	3,940	22.6%
GRAND TOTAL:	199	2,217	9.0%	365	2.479	14.7%	892	3.940	22.6%







2015 PRIMARY ELECTION WORKING FAMILIES TURNOUT BY GENDER

LEGISLATIVE DISTRICT		TOTAL VOTER	S		MALES			FEMALES	
OR TOWN	VOTED	REGISTERED	TURNOUT	VOTED	REGISTERED	TURNOUT	VOTED	REGISTERED	TURNOUT
CITY									
Leg. Dist. 07	0	0	0.0%	0	0	0.0%	0	0	0.0%
Leg. Dist. 16	0	0	0.0%	0	0	0.0%	0	0	0.0%
Leg. Dist. 21	0	0	0.0%	0	0	0.0%	0	0	0.0%
Leg. Dist. 22	0	0	0.0%	0	0	0.0%	0	0	0.0%
Leg. Dist. 23	0	0	0.0%	0	0	0.0%	0	0	0.0%
Leg. Dist. 24	0	0	0.0%	0	0	0.0%	0	0	0.0%
Leg. Dist. 25	0	0	0.0%	0	0	0.0%	0	0	0.0%
Leg. Dist. 26	0	0	0.0%	0	0	0.0%	0	0	0.0%
Leg. Dist. 27	0	0	0.0%	0	0	0.0%	0	0	0.0%
Leg. Dist. 28	0	0	0.0%	0	0	0.0%	0	0	0.0%
Leg. Dist. 29	0	0	0.0%	0	0	0.0%	0	0	0.0%
CITY TOTAL:	0	0	0.0%	0	0	0.0%	0	0	0.0%
TOWNS									
Brighton	0	0	0.0%	0	0	0.0%	0	0	0.0%
East Rochester	3	16	18.8%	2	6	33.3%	1	10	10.0%
Greece	0	0	0.0%	0	0	0.0%	0	0	0.0%
Henrietta	0	0	0.0%	0	0	0.0%	0	0	0.0%
TOWNS TOTAL:	3	16	18.8%	2	6	33.3%	1	10	10.0%
GRAND TOTAL:	3	16	18.8%	2	6	33.3%	1	10	10.0%

2015 PRIMARY ELECTION WORKING FAMILIES TURNOUT BY AGE

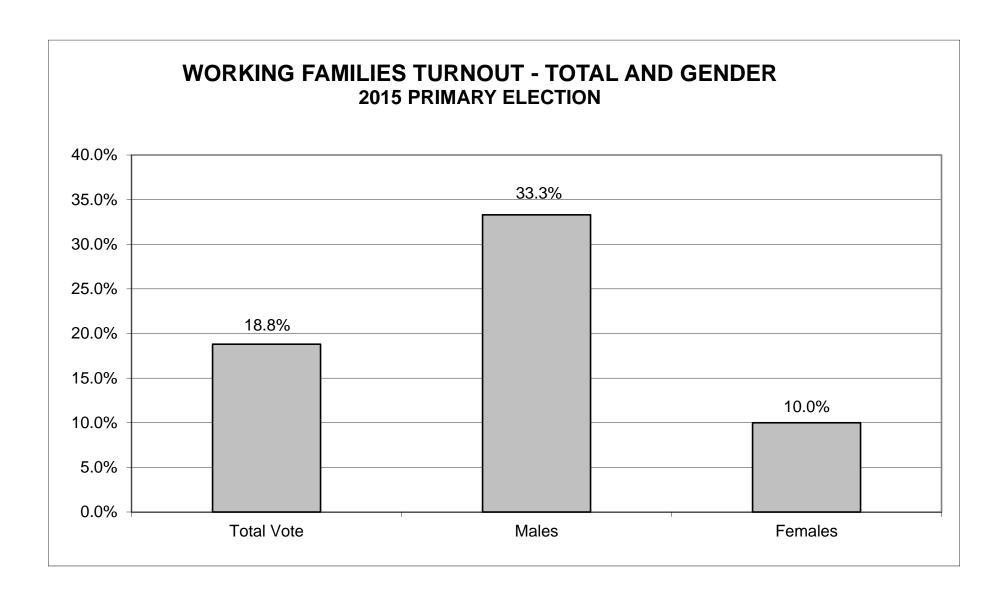
LT/LD SUMMARY Part 1 of 2

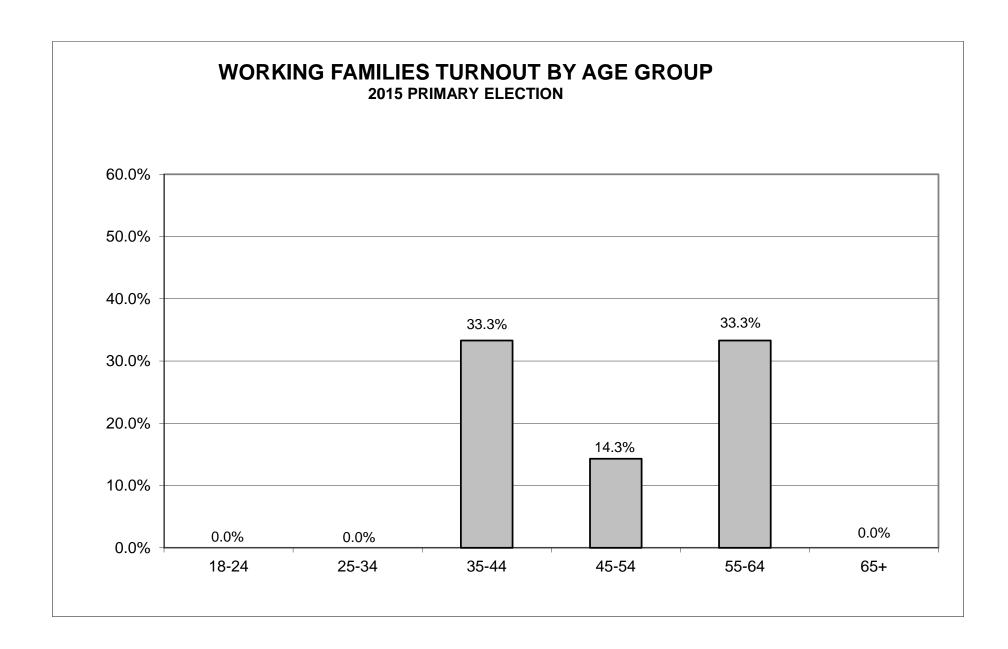
LEGISLATIVE DISTRICT	NDOB			18-24				25-34		35-44		
OR TOWN	VOTED REC	SISTERED TU	JRNOUT	VOTED REGISTERED TURNOUT		JRNOUT	VOTED REGISTERED TURNOUT			VOTED REGISTERED TURNOUT		
CITY			,									
Leg. Dist. 07	0	0	0.0%	0	0	0.0%	0	0	0.0 %	0	0	0.0 %
Leg. Dist. 16	0	0	0.0%	0	0	0.0%	0	0	0.0 %	0	0	0.0 %
Leg. Dist. 21	0	0	0.0%	0	0	0.0%	0	0	0.0 %	0	0	0.0 %
Leg. Dist. 22	0	0	0.0%	0	0	0.0%	0	0	0.0 %	0	0	0.0 %
Leg. Dist. 23	0	0	0.0%	0	0	0.0%	0	0	0.0 %	0	0	0.0 %
Leg. Dist. 24	0	0	0.0%	0	0	0.0%	0	0	0.0 %	0	0	0.0 %
Leg. Dist. 25	0	0	0.0%	0	0	0.0%	0	0	0.0 %	0	0	0.0 %
Leg. Dist. 26	0	0	0.0%	0	0	0.0%	0	0	0.0 %	0	0	0.0 %
Leg. Dist. 27	0	0	0.0%	0	0	0.0%	0	0	0.0 %	0	0	0.0 %
Leg. Dist. 28	0	0	0.0%	0	0	0.0%	0	0	0.0 %	0	0	0.0 %
Leg. Dist. 29	0	0	0.0%	0	0	0.0%	0	0	0.0 %	0	0	0.0 %
CITY TOTAL:	0	0	0.0%	0	0	0.0%	0	0	0.0 %	0	0	0.0 %
TOWNS												
Brighton	0	0	0.0%	0	0	0.0%	0	0	0.0 %	0	0	0.0 %
East Rochester	0	0	0.0%	0	0	0.0%	0	3	0.0 %	1	3	33.3 %
Greece	0	0	0.0%	0	0	0.0%	0	0	0.0 %	0	0	0.0 %
Henrietta	0	0	0.0%	0	0	0.0%	0	0	0.0 %	0	0	0.0 %
TOWNS TOTAL	: 0	0	0.0%	0	0	0.0%	0	3	0.0 %	1	3	33.3 %
GRAND TOTAL:	0	0	0.0%	0	0	0.0%	0	3	0.0 %	1	3	33.3 %

2015 PRIMARY ELECTION WORKING FAMILIES TURNOUT BY AGE

LT/LD SUMMARY Part 2 of 2

LEGISLATIVE DISTRICT		45-54			55-64		65+			
OR TOWN	VOTED	REGISTERED	TURNOUT	VOTED	REGISTERED	TURNOUT	VOTED	REGISTERED	TURNOUT	
CITY										
Leg. Dist. 07	0	0	0.0 %	0	0	0.0%	0	0	0.0%	
Leg. Dist. 16	0	0	0.0 %	0	0	0.0%	0	0	0.0%	
Leg. Dist. 21	0	0	0.0 %	0	0	0.0%	0	0	0.0%	
Leg. Dist. 22	0	0	0.0 %	0	0	0.0%	0	0	0.0%	
Leg. Dist. 23	0	0	0.0 %	0	0	0.0%	0	0	0.0%	
Leg. Dist. 24	0	0	0.0 %	0	0	0.0%	0	0	0.0%	
Leg. Dist. 25	0	0	0.0 %	0	0	0.0%	0	0	0.0%	
Leg. Dist. 26	0	0	0.0 %	0	0	0.0%	0	0	0.0%	
Leg. Dist. 27	0	0	0.0 %	0	0	0.0%	0	0	0.0%	
Leg. Dist. 28	0	0	0.0 %	0	0	0.0%	0	0	0.0%	
Leg. Dist. 29	0	0	0.0 %	0	0	0.0%	0	0	0.0%	
CITY TOTAL:	0	0	0.0 %	0	0	0.0%	0	0	0.0%	
TOWNS										
Brighton	0	0	0.0 %	0	0	0.0%	0	0	0.0%	
East Rochester	1	7	14.3 %	1	3	33.3%	0	0	0.0%	
Greece	0	0	0.0 %	0	0	0.0%	0	0	0.0%	
Henrietta	0	0	0.0 %	0	0	0.0%	0	0	0.0%	
TOWNS TOTAL:	1	7	14.3 %	1	3	33.3%	0	0	0.0%	
GRAND TOTAL:	1	7	14.3 %	1	3	33.3%	0	0	0.0%	







2015 PRIMARY ELECTION INDEPENDENCE TURNOUT BY GENDER

LEGISLATIVE DISTRICT	TOTAL VOTERS				MALES		FEMALES			
OR TOWN	VOTED	REGISTERED	TURNOUT	VOTED	REGISTERED	TURNOUT	VOTED	REGISTERED	TURNOUT	
CITY										
Leg. Dist. 07	0	0	0.0%	0	0	0.0%	0	0	0.0%	
Leg. Dist. 16	0	0	0.0%	0	0	0.0%	0	0	0.0%	
Leg. Dist. 21	0	0	0.0%	0	0	0.0%	0	0	0.0%	
Leg. Dist. 22	0	0	0.0%	0	0	0.0%	0	0	0.0%	
Leg. Dist. 23	0	0	0.0%	0	0	0.0%	0	0	0.0%	
Leg. Dist. 24	0	0	0.0%	0	0	0.0%	0	0	0.0%	
Leg. Dist. 25	0	0	0.0%	0	0	0.0%	0	0	0.0%	
Leg. Dist. 26	0	0	0.0%	0	0	0.0%	0	0	0.0%	
Leg. Dist. 27	0	0	0.0%	0	0	0.0%	0	0	0.0%	
Leg. Dist. 28	0	0	0.0%	0	0	0.0%	0	0	0.0%	
Leg. Dist. 29	0	0	0.0%	0	0	0.0%	0	0	0.0%	
CITY TOTAL:	0	0	0.0%	0	0	0.0%	0	0	0.0%	
TOWNS										
Brighton	0	0	0.0%	0	0	0.0%	0	0	0.0%	
East Rochester	35	241	14.5%	14	121	11.6%	21	120	17.5%	
Greece	0	0	0.0%	0	0	0.0%	0	0	0.0%	
Henrietta	0	0	0.0%	0	0	0.0%	0	0	0.0%	
TOWNS TOTAL:	35	241	14.5%	14	121	11.6%	21	120	17.5%	
Grand Total:	35	241	14.5%	14	121	11.6%	21	120	17.5%	

INDEPENDENCE LT/LD SUMMARY Part 1 of 2

LEGISLATIVE	NDOB			18-24				25-34		35-44		
DISTRICT OR TOWN	VOTED	REGISTERED	TURNOUT	VOTED	REGISTERED	TURNOUT	VOTED	REGISTERED	TURNOUT	VOTED	REGISTERED	TURNOUT
CITY											-	
Leg. Dist. 07	0	0	0.0%	0	C	0.0%	0	0	0.0%	0	0	0.0%
Leg. Dist. 16	0	0	0.0%	0	C	0.0%	0	0	0.0%	0	0	0.0%
Leg. Dist. 21	0	0	0.0%	0	C	0.0%	0	0	0.0%	0	0	0.0%
Leg. Dist. 22	0	0	0.0%	0	C	0.0%	0	0	0.0%	0	0	0.0%
Leg. Dist. 23	0	0	0.0%	0	C	0.0%	0	0	0.0%	0	0	0.0%
Leg. Dist. 24	0	0	0.0%	0	C	0.0%	0	0	0.0%	0	0	0.0%
Leg. Dist. 25	0	0	0.0%	0	C	0.0%	0	0	0.0%	0	0	0.0%
Leg. Dist. 26	0	0	0.0%	0	C	0.0%	0	0	0.0%	0	0	0.0%
Leg. Dist. 27	0	0	0.0%	0	C	0.0%	0	0	0.0%	0	0	0.0%
Leg. Dist. 28	0	0	0.0%	0	C	0.0%	0	0	0.0%	0	0	0.0%
Leg. Dist. 29	0	0	0.0%	0	C	0.0%	0	0	0.0%	0	0	0.0%
CITY TOTAL:	0	0	0.0%	0	C	0.0%	0	0	0.0%	0	0	0.0%
TOWNS												
Brighton	0	0	0.0%	0	C	0.0%	0	0	0.0%	0	0	0.0%
East Rochester	0	0	0.0%	0	22	0.0%	5	55	9.1%	7	40	17.5%
Greece	0	0	0.0%	0	C	0.0%	0	0	0.0%	0	0	0.0%
Henrietta	0	0	0.0%	0	C	0.0%	0	0	0.0%	0	0	0.0%
TOWNS TOTAL:	0	0	0.0%	0	22	0.0%	5	55	9.1%	7	40	17.5%
Grand Total:	0	0	0.0%	0	22	0.0%	5	55	9.1%	7	40	17.5%

INDEPENDENCE LT/LD SUMMARY Part 2 of 2

LEGISLATIVE		45-54			55-64			65+			
DISTRICT											
OR TOWN	VOTED	REGISTERED	TURNOUT	VOTED	REGISTERED	TURNOUT	VOTED	REGISTERED	TURNOUT		
CITY	·										
Leg. Dist. 07	0	0	0.0%	0	0	0.0%	0	0	0.0%		
Leg. Dist. 16	0	0	0.0%	0	0	0.0%	0	0	0.0%		
Leg. Dist. 21	0	0	0.0%	0	0	0.0%	0	0	0.0%		
Leg. Dist. 22	0	0	0.0%	0	0	0.0%	0	0	0.0%		
Leg. Dist. 23	0	0	0.0%	0	0	0.0%	0	0	0.0%		
Leg. Dist. 24	0	0	0.0%	0	0	0.0%	0	0	0.0%		
Leg. Dist. 25	0	0	0.0%	0	0	0.0%	0	0	0.0%		
Leg. Dist. 26	0	0	0.0%	0	0	0.0%	0	0	0.0%		
Leg. Dist. 27	0	0	0.0%	0	0	0.0%	0	0	0.0%		
Leg. Dist. 28	0	0	0.0%	0	0	0.0%	0	0	0.0%		
Leg. Dist. 29	0	0	0.0%	0	0	0.0%	0	0	0.0%		
CITY TOTAL:	0	0	0.0%	0	0	0.0%	0	0	0.0%		
TOWNS											
Brighton	0	0	0.0%	0	0	0.0%	0	0	0.0%		
East Rochester	9	51	17.6%	8	38	21.1%	6	35			
Greece	0	0	0.0%	0	0	0.0%	0	0	0.0%		
Henrietta	0	0	0.0%	0	0	0.0%	0	0	0.0%		
TOWNS TOTAL:	9	51	17.6%	8	38	21.1%	6	35	17.1%		
Grand Total:	9	51	17.6%	8	38	21.1%	6	35	17.1%		

